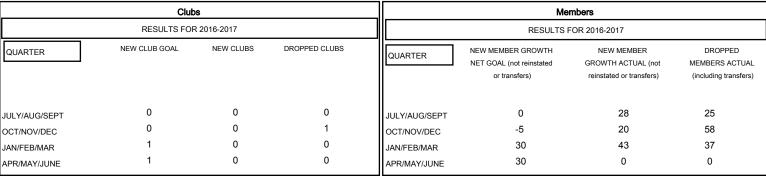


# MONTHLY MEMBERSHIP PROGRESS REPORT

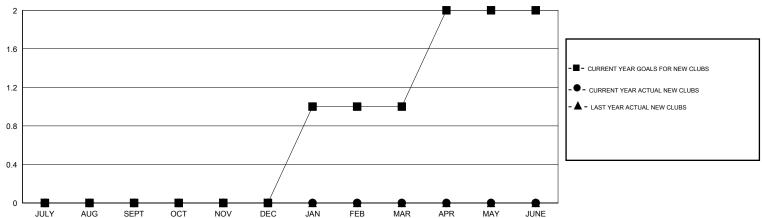
## District 26 M2

Results as of: 3/31/2017

#### HAL GRIFFIN **LOCATION MISSOURI GMT CA**

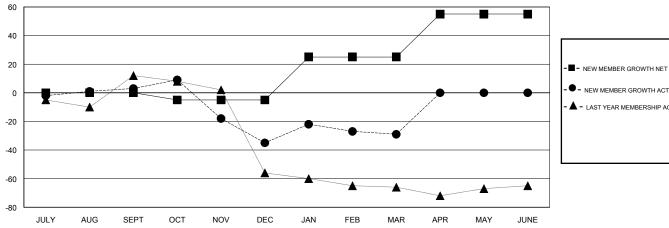


## GOALS AND ACTUAL NEW CLUBS CUMULATIVE



### GOALS AND ACTUAL MEMBERS CUMULATIVE

MEMBERSHIP DATA



-■- NEW MEMBER GROWTH NET GOAL	
- ● - NEW MEMBER GROWTH ACTUAL	
- ▲ - LAST YEAR MEMBERSHIP ACTUAL	

DROPPED CLUBS: 1	
DROPPED MEMBERS	
DECEASED	15
CLUB CANCELLED	24
OTHER	81
TOTAL	120

22 CLUBS OF 41 ADDED 1 OR MORE NEW MEMBERS	GENDER DIST	GENDER DISTRIBUTION		
	MALE FEMALE	1,032 (71.97%) 402 (28.03%)		
	FEWALE	402 (20.0070)		
CLICK HERE FOR CUMULATIVE	TOTAL FAMILY UNIT	MEMBERS	318	

DUES

FAMILY MEMBERS PAYING HALF

165